1st Grade- Week 4

Dear Parent/Guardian,

During Week 4, your child will review a variety of skills, including the Long a sound, high-frequency words, grammar, and alphabetical order. Also included in this packet, is a decodable passage for your child to read throughout the week. Through repeated reading, your child will build fluency and accuracy of the text.

We also suggest that students have an experience with reading each day. Reading at home will make a HUGE difference in your child's school success! Make reading part of your everyday routine. Choose books that match your child's interests. Reading for 20 minutes a day will continue to grow your young reader's vocabulary and comprehension.

Links for additional resources to support students at home are listed below for letters and numbers review, sight word practice, colors, shapes, and more:

https://classroommagazines.scholastic.com/support/learnathome.html

https://www.education.com

https://www.abcya.com

http://www.sheppardsoftware.com

https://www.funbrain.com/

https://www.starfall.com/

	Week 4 At A Glance	
Day 1	Read for 20 minutes	
	Phonics page 151	
	Read aloud "Rain?" on page 42	
Day 2	Read for 20 minutes	
	High Frequency Words page 152	
	Read aloud "Rain?" on page 42	
Day 3	Read for 20 minutes	
	Grammar page 77	
	Read aloud "Rain?" on page 42	
Day 4	Read for 20 minutes	
	Alphabetical Order page 160	
	Read aloud "Rain?" on page 42	
Day 5	Read for 20 minutes	
	Read page 42 and complete activity	

The letters $\underline{\mathbf{a}}$, $\underline{\mathbf{ai}}$ and $\underline{\mathbf{ay}}$ can make the long \mathbf{a} sound.



train



hay



A. Read the words in the box. Listen for the long \underline{a} sound. Write the word that names each picture.

tray	sno	ail	pail	day	
 I	pail	2.		## MANAGE 1	

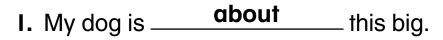


B. Write your own sentence using a word from the box.

5.	

Complete each sentence. Use one of the words in the box.











3. I will _____ you this snack.



4. I can use this to _____ grapes.


._____





5. This is _____ home.

6. A pig is an ______.



Name ____

Use was to tell about one person, place, or thing.

Use were to tell about more than one person, place, or thing.

One were to tell about more than one person, place, or thing.

Write was or were to complete the sentence.

I. Nate _____ in a play today.

2. Josh and Pam _____ in the play, too.

3. The play _____ on a big stage.

4. Nate _____ a big, bad wolf.

5. Some kids _____ the little pigs.

6. The play _____ fun to see.



ABCDEFGHIJKLMNOPQRSTUVWXYZ

We put words in ABC order by looking at the first letter of each word.

clay

day

go

If words begin with the same letter, we look at the second letter.

bat

bed

box



Read the two words. Circle the word in () that comes next in ABC order. Write the word.

I. pail read (take

stay

2. can

five

(past gold)

3. day


hive

(log men)

4. kick

loss

(make nail)



Rain?

"On which day will it rain?" said Jane.

"On this day," said Shane.

"We can not go on a hay ride if it rains!" said Jane.

"Wait! I see the sun's rays," said Shane.

Circle the words that have a long *a* sound.